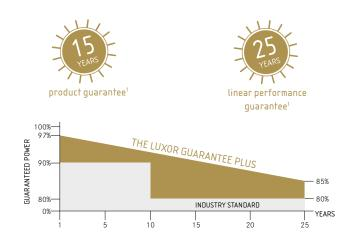


- + REDUCED LOSSES DURING PARTIAL SHADING
- + HIGHER YIELD: MORE REFELCTION ON CELL SURFACE
- + APPLICATIONS: INDUSTRIAL, COMMERCIAL AND RESIDENTIAL POWER PLANTS
- + ECO: ESPECIALLY ECONOMIC AND RELIABLE



ECO LINE HALF CELL M120 / 365 - 385 W

MONOCRYSTALLINE MODULE FAMILY



Longlife tested



Selection of components



Cross-linking degree test



Power proofed



Performance surplus of 0 Wp to 6.49 Wp



free cells



Safety provided



Special packing to avoid micro cracks in the cells



German warrantor

ECO LINE HALF CELL M120 / 365 - 385 W

Monocrystalline module family	Module typ	oe LX - XXXM	/166-120+	XXX = Rated	power Pmpp
Electrical data at STC					
Rated power Pmpp [Wp]	365.00	370.00	375.00	380.00	385.00
Pmpp range to	371.49	376.49	381.49	386.49	391.49
Rated current Impp [A]	10.69	10.74	10.81	10.88	10.94
Rated voltage Vmpp [V]	34.17	34.48	34.72	34.96	35.21
Short-circuit current Isc [A]	11.27	11.34	11.41	11.49	11.55
Open-circuit voltage Uoc [V]	40.76	41.04	41.33	41.62	41.91
Efficiency at STC up to	20.39%	20.67%	20.94%	21.22%	21.49%
Efficiency at 200 W/m²	19.80%	20.07%	20.34%	20.62%	20.88%
Electrical data at NOCT					
Power at Pmpp [Wp]	255.91	274.76	278.86	283.01	286.95
Rated current Impp [A]	8.53	8.59	8.66	8.73	8.78
Rated voltage Vmpp [V]	31.73	31.98	32.21	32.43	32.66
Short-circuit current Isc [A]	9.09	9.15	9.22	9.28	9.33
Open-circuit voltage Uoc [V]	37.62	37.90	38.17	38.45	38.74

Specification as per STC (Standard test conditions): irradiance $1000\,\text{W/m}^2$ | module temperature 25°C | Air Mass = $1.5\,\text{NOCT}$ (nominal operating cell temperature): irradiance $800\,\text{W/m}^2$ | wind speed $1\,\text{m/sec}$ | ambient temperature 20°C | cell operating temperature $45\,\text{+/-}2^\circ\text{C}$ | Air Mass = $1.5\,\text{m/sec}$ | Air Mass = $1.5\,\text{m/sec}$

Limiting values

Max. system voltage [V]	1000 V or 1500 V
Max. return current [I]	20 A
Operating Temperature	-40 to 85°C
Safety class	II
Max. tested pressure load [Pa] ²	5400
Max. tested tensile load [Pa] ²	2400

Temperature coefficient

Temperature coefficient [V] []] [P]	-0.285% /°C 0.	049% /°C I	-0.360% /°C

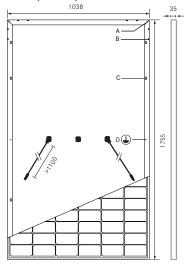
Specifications

Number of cells (matrix)	120 (6 x 20) I 166 mm x 83 mm
Module dimensions (LxWxH)³ Weight	1755 mm x 1038 mm x 35 mm 20 kg
Front-side glass	3.2 mm tempered highly transparent, anti-reflection solar glass
Frame	stable, anodised aluminium frame
Junction Box	At least IP67
Cable	symmetrical cable lengths > 1.1 m and 1.1 m, 4 mm² solar cable
Diodes	3 Schottky Diodes
Plug-in connection	MC4 or equivalent (IP67)
Hail test (max. hailstorm)	ø 45 mm impact velocity 23 m/s ≙ 83 km/h

The specifications and average values can vary slightly. Relevant is the corresponding data of the individual measurement. Specifications are subject to change without notice. Measurement tolerance depending on equipment: rated power +/- 3%, other values +/- 10%. All information given in this data sheet correspondes to DIN EN 50380. A potential light-induced degradation of the power after commissioning is not considered here. Further information in the installation manuals.

- 1 The specific warranty conditions are given under www.luxor-solar.com/downloads.html
- 2 Horizontal mounted $\hat{}$ 3 Tolerance L/W = +/- 3 mm. H +/-2mm, the dimensions given in the order confirmation will be decisive
- 4 Location and dimensions of holes on request

Back - / Front -/ Side view3



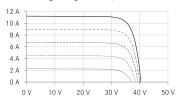
Drilled holes⁴

B: 16 x ventilation

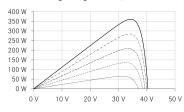
C: 8 x mounting D: 2 x earthing

Electrical characteristics

UI-diagram e.g. LX-365M/166-120+



UP-diagram e.g. LX-365M/166-120+



----- 200 W/m² 400 W/m² 600 W/m²

800 W/m² 1000 W/m²

Luxor, your specialised company









Guidelines: 93/68/EEC 2014/35/EU, (LVD) 2014/30/EU, (EMC)

www.luxor-solar.com/downloads.html